

anti- Beclin 1 antibody

Product Information

Catalog No.: FNab10414

Size: 100μg Form: liquid

Purification: Immunogen affinity purified

Purity: ≥95% as determined by SDS-PAGE

Host: Rabbit

Clonality: polyclonal

IsoType: IgG

Storage: PBS with 0.02% sodium azide and 50% glycerol pH 7.3, -20°C for 12

months (Avoid repeated freeze / thaw cycles.)

Background

Beclin-1(BECN1), also known as ATG6 or VPS30, has a central role in autophagy, a process of programmed cell survival, which is increased during periods of cell stress and extinguished during the cell cycle. Beclin-1, may play a role in antiviral host defense. It protects against infection by a neurovirulent strain of Sindbis virus. Beclin-1 participates in the regulation of autophagy and has an important role in development, tumorigenesis, and neurodegeneration. A progressively reduced Beclin-1 expression is reported to correlate with the primary tumor growth of squamous cell carcinoma and adenocarcinoma of the lung. Caspase-mediated cleavage of Beclin 1 promotes crosstalk between apoptosis and autophagy.

Immunogen information

Immunogen: beclin 1, autophagy related

Synonyms: ATG6, Beclin 1, beclin 1, autophagy related, beclin 1, BECN1, GT197,

Protein GT197, VPS30

Observed MW: 52-60 kDa Uniprot ID: Q14457

Application

Reactivity: Human, Mouse, Rat

Wuhan Fine Biotech Co., Ltd.

B9 Bld, High-Tech Medical Devices Park, No. 818 Gaoxin Ave.East Lake High-Tech Development Zone.Wuhan, Hubei, China(430206)

Tel :(0086)027-87384275 Fax: (0086)027-87800889 <u>www.fn-test.com</u>

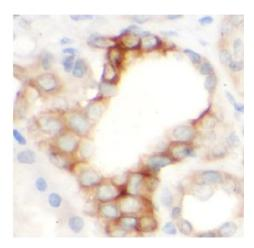
1



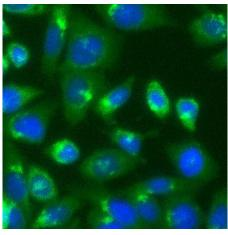
Tested Application: ELISA, WB, IHC, IF

Recommended dilution: WB: 1:500 - 1:2000; IHC: 1:50 - 1:200; IF: 1:20 - 1:200

Image:

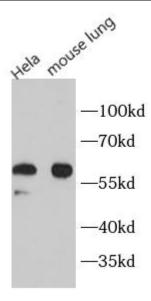


Immunohistochemistry of paraffin-embedded human kidney using FNab10414(Beclin 1 antibody) at dilution of 1:50



Immunofluorescent analysis of HeLa cells using FNab10414 (Beclin 1 antibody) at dilution of 1:50 and FITC-conjugated Goat Anti-Rabbit IgG(H+L).





Various lysates were subjected to SDS PAGE followed by western blot with FNab10414(Beclin 1 Antibody) at dilution of 1:1000

B9 Bld, High-Tech Medical Devices Park, No. 818 Gaoxin Ave. East Lake High-Tech Development Zone. Wuhan, Hubei, China (430206)

Tel :(0086)027-87384275 Fax: (0086)027-87800889 <u>www.fn-test.com</u>