

anti- ZC3HAV1 antibody

Product Information

Catalog No.: FNab09606

Size: 100μg Form: liquid

Purification: Immunogen affinity purified

Purity: ≥95% as determined by SDS-PAGE

Host: Rabbit

Clonality: polyclonal

Clone ID: None IsoType: IgG

Storage: PBS with 0.02% sodium azide and 50% glycerol pH 7.3, -20°C for 12

months (Avoid repeated freeze / thaw cycles.)

Background

Antiviral protein which inhibits the replication of viruses by recruiting the cellular RNA degradation machineries to degrade the viral mRNAs. Binds to a ZAP-responsive element(ZRE) present in the target viral mRNA, recruits cellular poly(A)-specific ribonuclease PARN to remove the poly(A) tail, and the 3'-5' exoribonuclease complex exosome to degrade the RNA body from the 3'-end. It also recruits the decapping complex DCP1-DCP2 through RNA helicase p72(DDX17) to remove the cap structure of the viral mRNA to initiate its degradation from the 5'-end. Its target viruses belong to families which include retroviridae: human immunodeficiency virus type 1(HIV-1), moloney and murine leukemia virus(MoMLV) and xenotropic MuLV-related virus(XMRV), filoviridae: ebola virus(EBOV) and marburg virus(MARV), togaviridae: sindbis virus(SINV) and Ross river virus(RRV). Specifically targets the multiply spliced but not unspliced or singly spliced HIV-1 mRNAs for degradation. Isoform 1 is a more potent viral inhibitor than isoform 2. Isoform 2 acts as a positive regulator of DDX58/RIG-I signaling resulting in activation of the downstream effector IRF3 leading to the expression of type I IFNs and IFN stimulated genes(ISGs).

Immunogen information

Immunogen: zinc finger CCCH-type, antiviral 1

1

Wuhan Fine Biotech Co., Ltd.

B9 Bld, High-Tech Medical Devices Park, No. 818 Gaoxin Ave. East Lake High-Tech Development Zone. Wuhan, Hubei, China (430206)

Tel :(0086)027-87384275 Fax: (0086)027-87800889 <u>www.fn-test.com</u>



Synonyms: DKFZp686F2052, DKFZp686H1869, DKFZp686O19171, FLB6421,

FLJ13288, ZAP, ZC3H2, ZC3HAV1, ZC3HDC2, Zinc finger antiviral

protein

Observed MW: 101 kDa Uniprot ID: Q7Z2W4

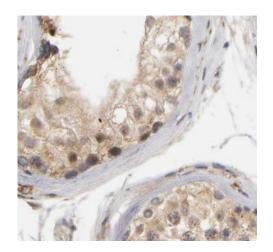
Application

Reactivity: Human, Mouse, Rat

Tested Application: ELISA, WB, IHC

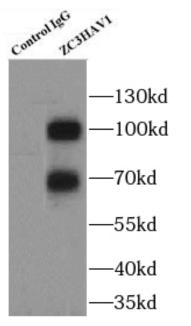
Recommended dilution: WB: 1:1000-1:10000; IHC: 1:20-1:200; IP: 1:1000-1:4000

Image:




Immunohistochemistry of paraffin-embedded human testis tissue slide using FNab09606(ZC3HAV1 Antibody) at dilution of 1:50





IP Result of anti-ZC3HAV1 (IP: FNab09606, 4ug; Detection: FNab09606 1:2000) with HeLa cells lysate 1000ug.



HEK-293 cells were subjected to SDS PAGE followed by western blot with FNab09606(ZC3HAV1 Antibody) at dilution of 1:4000

Wuhan Fine Biotech Co., Ltd.

B9 Bld, High-Tech Medical Devices Park, No. 818 Gaoxin Ave. East Lake High-Tech Development Zone. Wuhan, Hubei, China (430206)