

anti- USP11 antibody

Product Information

Catalog No.:	FNab09306
Size:	100µg
Form:	liquid
Purification:	Immunogen affinity purified
Purity:	\geq 95% as determined by SDS-PAGE
Host:	Rabbit
Clonality:	polyclonal
Clone ID:	None
IsoType:	IgG
Storage:	PBS with 0.02% sodium azide and 50% glycerol pH 7.3, -20°C for 12 months (Avoid repeated freeze / thaw cycles.)

Background

Protease that can remove conjugated ubiquitin from target proteins and polyubiquitin chains(PubMed:12084015, PubMed:15314155, PubMed:17897950, PubMed:19874889, PubMed:20233726, PubMed:24724799). Inhibits the degradation of target proteins by the proteasome(PubMed:12084015). Cleaves preferentially 'Lys-6' and 'Lys-63'-linked ubiquitin chains. Has lower activity with 'Lys-11' and 'Lys-33'-linked ubiquitin chains, and extremely low activity with 'Lys-27', 'Lys-29' and 'Lys-48'-linked ubiquitin chains(in vitro)(PubMed:24724799). Plays a role in the regulation of pathways leading to NF-kappa-B activation(PubMed:17897950, PubMed:19874889). Plays a role in the regulation of DNA repair after double-stranded DNA breaks(PubMed:15314155, PubMed:20233726).

Immunogen information

Immunogen:	ubiquitin specific peptidase 11
Synonyms:	Deubiquitinating enzyme 11, Ubiquitin thiolesterase 11, UHX1, USP11
Observed MW:	110 kDa
Uniprot ID :	P51784

Application

Wuhan Fine Biotech Co., Ltd.

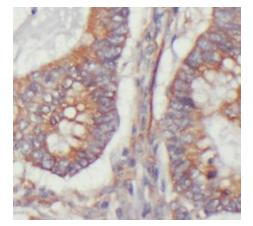
B9 Bld, High-Tech Medical Devices Park, No. 818 Gaoxin Ave.East Lake High-Tech Development Zone.Wuhan, Hubei, China(430206)

Tel :(0086)027-87384275 Fax: (0086)027-87800889

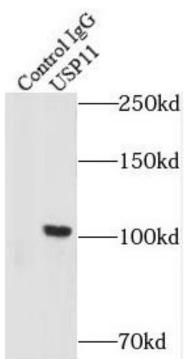
www.fn-test.com



Reactivity:HumanTested Application:ELISA, WB, IHC, IPRecommended dilution:WB: 1:500-1:1000; IP: 1:200-1:1000; IHC: 1:50-1:500Image:



Immunohistochemistry of paraffin-embedded human colon cancer tissue slide using FNab09306(USP11 Antibody) at dilution of 1:50



IP Result of anti-USP11 (IP:FNab09306, 4ug; Detection:FNab09306 1:2000) with HEK-293 cells lysate 2400ug.


Wuhan Fine Biotech Co., Ltd.

B9 Bld, High-Tech Medical Devices Park, No. 818 Gaoxin Ave.East Lake High-Tech Development Zone.Wuhan, Hubei, China(430206)

Tel :(0086)027-87384275 Fax: (0086)027-87800889

www.fn-test.com





Jurkat cells were subjected to SDS PAGE followed by western blot with FNab09306(USP11 antibody) at dilution of 1:1000

Wuhan Fine Biotech Co., Ltd.

B9 Bld, High-Tech Medical Devices Park, No. 818 Gaoxin Ave.East Lake High-Tech Development Zone.Wuhan, Hubei, China(430206)

www.fn-test.com