

# anti- TOP2A antibody

#### **Product Information**

Catalog No.: FNab08867

Size: 100μg Form: liquid

Purification: Immunogen affinity purified

Purity: ≥95% as determined by SDS-PAGE

Host: Rabbit

Clonality: polyclonal

Clone ID: None IsoType: IgG

Storage: PBS with 0.02% sodium azide and 50% glycerol pH 7.3, -20°C for 12

months (Avoid repeated freeze / thaw cycles.)

### **Background**

Control of topological states of DNA by transient breakage and subsequent rejoining of DNA strands. Topoisomerase II makes double-strand breaks. Essential during mitosis and meiosis for proper segregation of daughter chromosomes. May play a role in regulating the period length of ARNTL/BMAL1 transcriptional oscillation(By similarity).

### **Immunogen information**

Immunogen: topoisomerase(DNA) II alpha 170kDa

Synonyms: TOP2

Observed MW: 174 kDa UniprotID: P11388

#### **Application**

Reactivity: Human, Mouse

Tested Application: ELISA, WB, IHC, IF, IP

Recommended dilution: WB: 1:500-1:2000; IP: 1:200-1:1000; IHC: 1:20-1:200; IF: 1:20-1:200

#### Wuhan Fine Biotech Co., Ltd.

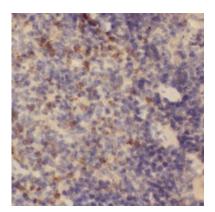
B9 Bld, High-Tech Medical Devices Park, No. 818 GaoxinAve.East Lake High-Tech Development Zone.Wuhan, Hubei, China(430206)

Tel:(0086)027-87384275 Fax: (0086)027-87800889 www.fn-test.com

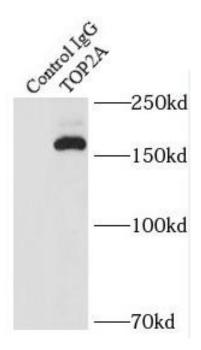
1



## Image:




Immunohistochemistry of paraffin-embedded human spleen slide using FNab08867(TOP2A Antibody) at dilution of 1:50



IP Result of anti-TOP2A (IP:FNab08867, 4ug; Detection:FNab08867 1:1000) with HeLa cells lysate 2000ug.





HeLa cells were subjected to SDS PAGE followed by western blot with FNab08867(TOP2A Antibody) at dilution of 1:1000