

# anti- TIMP-1 antibody

#### **Product Information**

Catalog No.: FNab08706

Size: 100μg Form: liquid

Purification: Immunogen affinity purified

Purity: ≥95% as determined by SDS-PAGE

Host: Rabbit

Clonality: polyclonal

IsoType: IgG

Storage: PBS with 0.02% sodium azide and 50% glycerol pH 7.3, -20°C for 12

months (Avoid repeated freeze / thaw cycles.)

## Immunogen information

Immunogen: TIMP metallopeptidase inhibitor 1

Synonyms: CLGI, Collagenase inhibitor, EPA, EPO, HCI, Metalloproteinase

inhibitor 1, TIMP, TIMP 1, TIMP1

Observed MW: 28 kDa Uniprot ID: P01033

## **Application**

Reactivity: Human, Mouse

Tested Application: WB, IHC, IF, ELISA

Recommended dilution: WB: 1:500-1:1000; IHC: 1:20-1:200; IF: 1:20-1:200

Image:

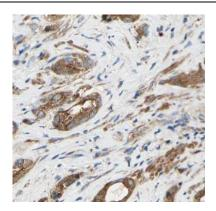
### 1

# Wuhan Fine Biotech Co., Ltd.

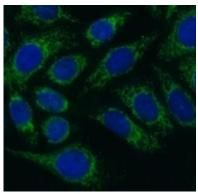
B9 Bld, High-Tech Medical Devices Park, No. 818 Gaoxin Ave.East Lake High-Tech Development Zone.Wuhan, Hubei, China(430206)

Tel :( 0086)027-87384275 Fax: (0086)027-87800889 <u>www.fn-test.com</u>

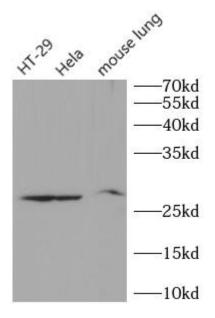




Immunohistochemistry of paraffin-embedded human prostate cancer tissue slide using FNab08706( TIMP1 Antibody) at dilution of 1:50



Immunofluorescent analysis of HepG2 cells using FNab08706 (TIMP1 antibody) at dilution of 1:50 and Alexa Fluor 488-conjugated Goat Anti-Rabbit IgG(H+L)



Various lysates were subjected to SDS PAGE followed by western blot with FNab08706( TIMP1 Antibody) at dilution of 1:800

#### Wuhan Fine Biotech Co., Ltd.

B9 Bld, High-Tech Medical Devices Park, No. 818 Gaoxin Ave. East Lake High-Tech Development Zone. Wuhan, Hubei, China (430206)

Tel :( 0086)027-87384275 Fax: (0086)027-87800889 <u>www.fn-test.com</u>