

# anti- SRC antibody

#### **Product Information**

Catalog No.: FNab08216

Size: 100μg Form: liquid

Purification: Immunogen affinity purified

Purity: ≥95% as determined by SDS-PAGE

Host: Rabbit

Clonality: polyclonal

Clone ID: None IsoType: IgG

Storage: PBS with 0.02% sodium azide and 50% glycerol pH 7.3, -20°C for 12

months (Avoid repeated freeze / thaw cycles.)

### **Background**

SRC, also named as SRC1 and p60-Src, belongs to the protein kinase superfamily, Tyr protein kinase family and SRC subfamily. It is a non-receptor protein tyrosine kinase that plays pivotal roles in numerous cellular processes such as proliferation, migration, and transformation. In concert with PTK2B, SRC plays an important role in osteoclastic bone resorption. It promotes energy production in osteoclasts by activating mitochondrial cytochrome C oxidase.

#### **Immunogen information**

Immunogen: v-src sarcoma(Schmidt-Ruppin A-2) viral oncogene homolog

Synonyms: ASV, c SRC, p60 Src, pp60c src, Proto oncogene c Src, SRC, SRC1

Observed MW: 55kd,60kd

Uniprot ID: P12931

#### **Application**

Reactivity: Human, Mouse, Rat, Hamster Tested Application: ELISA, IHC, IP, FC, IF, WB

Recommended dilution: WB: 1:500-1:2000; IP: 1:500-1:2000; IHC: 1:100-1:400; IF: 1:10-1:100

1

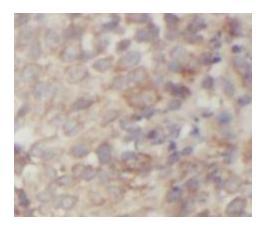
#### Wuhan Fine Biotech Co., Ltd.

B9 Bld, High-Tech Medical Devices Park, No. 818 Gaoxin Ave. East Lake High-Tech Development Zone. Wuhan, Hubei, China (430206)

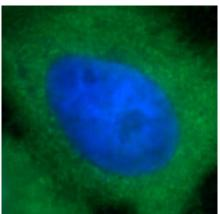
Tel:(0086)027-87384275 Fax: (0086)027-87800889 <u>www.fn-test.com</u>



## Image:

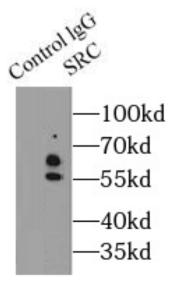


Immunohistochemistry of paraffin-embedded human breast cancer tissue slide using FNab08216(c-SRC Antibody) at dilution of 1:200

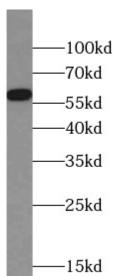


Immunofluorescent analysis of A431 cells using FNab08216 (SRC antibody) at dilution of 1:25 and Alexa Fluor 488-congugated Goat Anti-Rabbit IgG(H+L)





IP Result of anti-SRC (IP: FNab08216, 5ug; Detection: FNab08216 1:1000) with SH-SY5Y cells lysate 2900ug.



Jurkat cells were subjected to SDS PAGE followed by western blot with FNab08216(SRC antibody) at dilution of 1:1000

B9 Bld, High-Tech Medical Devices Park, No. 818 Gaoxin Ave. East Lake High-Tech Development Zone. Wuhan, Hubei, China (430206)