

anti- SLC25A6-Specific antibody

Product Information

Catalog No.: FNab07947

Size: 100μg Form: liquid

Purification: Immunogen affinity purified

Purity: ≥95% as determined by SDS-PAGE

Host: Rabbit

Clonality: polyclonal

Clone ID: None IsoType: IgG

Storage: PBS with 0.02% sodium azide and 50% glycerol pH 7.3, -20°C for 12

months (Avoid repeated freeze / thaw cycles.)

Immunogen information

Immunogen: solute carrier family 25(mitochondrial carrier; adenine nucleotide

translocator), member 6

Synonyms: None
Observed MW: 33 kDa
Uniprot ID: P12236

Application

Reactivity: Human, Mouse

Tested Application: ELISA, IHC, IF, WB, IP

Recommended dilution: WB: 1:500-1:1000; IP: 1:500-1:1000; IHC: 1:20-1:200; IF: 1:10-1:100

Image:

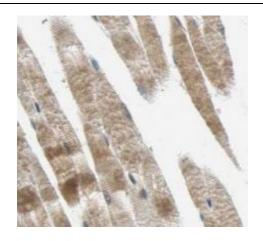
1

Wuhan Fine Biotech Co., Ltd.

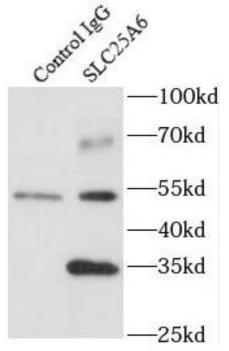
B9 Bld, High-Tech Medical Devices Park, No. 818 Gaoxin Ave. East Lake High-Tech Development Zone. Wuhan, Hubei, China (430206)

Tel:(0086)027-87384275 Fax: (0086)027-87800889 <u>www.fn-test.com</u>






Immunohistochemistry of paraffin-embedded human skeletal muscle using FNab07947(SLC25A6-Specific antibody) at dilution of 1:100



IP Result of anti-SLC25A6-Specific (IP:FNab07947, 4ug; Detection:FNab07947 1:500) with mouse liver tissue lysate 4000ug.





L02 cells were subjected to SDS PAGE followed by western blot with FNab07947(SLC25A6-Specific antibody) at dilution of 1:500

B9 Bld, High-Tech Medical Devices Park, No. 818 Gaoxin Ave. East Lake High-Tech Development Zone. Wuhan, Hubei, China (430206)

Tel:(0086)027-87384275 Fax: (0086)027-87800889 <u>www.fn-test.com</u>