

# anti- SHC3 antibody

#### **Product Information**

Catalog No.: FNab07841

Size: 100μg Form: liquid

Purification: Immunogen affinity purified

Purity: ≥95% as determined by SDS-PAGE

Host: Rabbit

Clonality: polyclonal

Clone ID: None IsoType: IgG

Storage: PBS with 0.02% sodium azide and 50% glycerol pH 7.3, -20°C for 12

months (Avoid repeated freeze / thaw cycles.)

# **Background**

Signaling adapter that couples activated growth factor receptors to signaling pathway in neurons. Involved in the signal transduction pathways of neurotrophin-activated Trk receptors in cortical neurons.

### Immunogen information

Immunogen: SHC(Src homology 2 domain containing) transforming protein 3

Synonyms: NSHC, SHCC

Observed MW: 64 kDa UniprotID: Q92529

# **Application**

Reactivity: Human, Mouse, Rat Tested Application: ELISA, WB, IHC, IP

Recommended dilution: WB: 1:500-1:2000; IP: 1:200-1:1000; IHC: 1:20-1:200

Image:

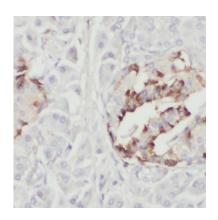
# Wuhan Fine Biotech Co., Ltd.

B9 Bld, High-Tech Medical Devices Park, No. 818 GaoxinAve.East Lake High-Tech Development Zone.Wuhan, Hubei, China(430206)

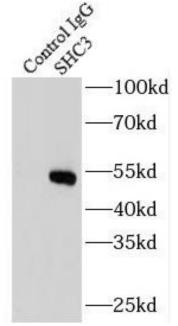
Tel:(0086)027-87384275 Fax: (0086)027-87800889 www.fn-test.com

1





Immunohistochemistry of paraffin-embedded human pancreas cancer using FNab07841(SHC3 antibody) at dilution of 1:50




IP Result of anti-SHC3 (IP:SHC3, 4ug; Detection:SHC3 1:300) with BxPC-3 cells lysate 2800ug.

B9 Bld, High-Tech Medical Devices Park, No. 818 GaoxinAve. East Lake High-Tech Development Zone. Wuhan, Hubei, China (430206)

Tel: (0086)027-87384275 Fax: (0086)027-87800889 www.fn-test.com





BxPC-3 cells were subjected to SDS PAGE followed by western blot with FNab07841(SHC3 antibody) at dilution of 1:400