

anti- SDPR antibody

Product Information

Catalog No.:	FNab07672
Size:	100µg
Form:	liquid
Purification:	Immunogen affinity purified
Purity:	\geq 95% as determined by SDS-PAGE
Host:	Rabbit
Clonality:	polyclonal
Clone ID:	None
IsoType:	IgG
Storage:	PBS with 0.02% sodium azide and 50% glycerol pH 7.3, -20°C for 12 months (Avoid repeated freeze / thaw cycles.)

Background

May play a role in targeting PRKCA to caveolae.

Immunogen information

Immunogen:	serum deprivation response(phosphatidylserine binding protein)
Synonyms:	Cavin 2, PS p68, SDPR, SDR
Observed MW:	70 kDa
UniprotID :	O95810

Application

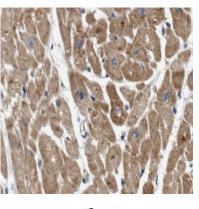
Reactivity:	Human, Mouse, Rat
Tested Application:	ELISA, WB, IHC, IP
Recommended dilution	:WB: 1:500-1:1000; IP: 1:500-1:2000; IHC: 1:50-1:500
Image:	

Wuhan Fine Biotech Co., Ltd.

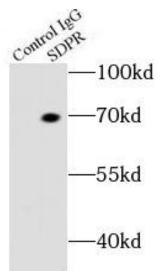
B9 Bld, High-Tech Medical Devices Park, No. 818 GaoxinAve.East Lake High-Tech Development Zone.Wuhan, Hubei, China(430206)

Tel :(0086)027-87384275 Fax: (0086)027-87800889 www.fn-test.com





Immunohistochemistry of paraffin-embedded rat heart tissue slide using FNab07672(SDPR Antibody) at dilution of 1:50




IP Result of anti-SDPR (IP: FNab07672, 4ug; Detection: FNab07672 1:1000) with mouse heart tissue lysate 4000ug.

Wuhan Fine Biotech Co., Ltd.

B9 Bld, High-Tech Medical Devices Park, No. 818 GaoxinAve.East Lake High-Tech Development Zone.Wuhan, Hubei, China(430206)

Tel :(0086)027-87384275 Fax: (0086)027-87800889 <u>www.fn-test.com</u>





A549 cells were subjected to SDS PAGE followed by western blot with FNab07672(SDPR antibody) at dilution of 1:1000

Wuhan Fine Biotech Co., Ltd.B9 Bld, High-Tech Medical Devices Park, No. 818 GaoxinAve.East Lake High-Tech Development Zone.Wuhan,Hubei, China(430206)Tel :(0086)027-87384275Fax: (0086)027-87800889 www.fn-test.com

3