

# anti- PBX3 antibody

### **Product Information**

Catalog No.:	FNab06183
Size:	100µg
Form:	liquid
Purification:	Immunogen affinity purified
Purity:	$\geq$ 95% as determined by SDS-PAGE
Host:	Rabbit
Clonality:	polyclonal
Clone ID:	None
IsoType:	IgG
Storage:	PBS with 0.02% sodium azide and 50% glycerol pH 7.3, -20°C for 12 months (Avoid repeated freeze / thaw cycles.)

#### Background

Transcriptional activator that binds the sequence 5'-ATCAATCAA-3'.

## **Immunogen information**

Immunogen:	pre-B-cell leukemia homeobox 3
Synonyms:	None
Observed MW:	47 kDa
UniprotID :	P40426

## Application

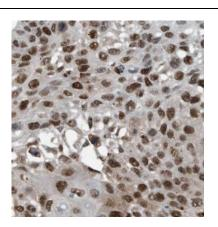
Reactivity:	Human, Mouse, Rat
Tested Application:	ELISA, WB, IHC, IP
Recommended dilution	:WB: 1:500-1:2000; IP: 1:200-1:1000; IHC: 1:20-1:200
Image:	

#### Wuhan Fine Biotech Co., Ltd.

B9 Bld, High-Tech Medical Devices Park, No. 818 GaoxinAve.East Lake High-Tech Development Zone.Wuhan, Hubei, China(430206)

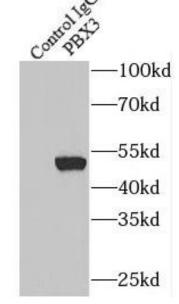
Tel :( 0086)027-87384275 Fax: (0086)027-87800889 www.fn-test.com





Immunohistochemistry of paraffin-embedded human lung cancer using FNab06183(PBX3 antibody) at dilution of 1:50

IP Result of anti-PBX3 (IP:FNab06183, 4ug; Detection:FNab06183 1:500) with HL-60 cells lysate 3040ug.



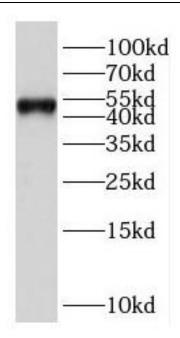
Wuhan Fine Biotech Co., Ltd.

B9 Bld, High-Tech Medical Devices Park, No. 818 GaoxinAve.East Lake High-Tech Development Zone.Wuhan, Hubei, China(430206)

Tel :( 0086)027-87384275 Fax: (0086)027-87800889 <u>www.fn-test.com</u>



human lung tissue were subjected to SDS PAGE followed by western blot with FNab06183(PBX3 antibody) at dilution of 1:500



3

B9 Bld, High-Tech Medical Devices Park, No. 818 GaoxinAve.East Lake High-Tech Development Zone.Wuhan, Hubei, China(430206)

Tel :( 0086)027-87384275 Fax: (0086)027-87800889 www.fn-test.com

Wuhan Fine Biotech Co., Ltd.