

anti- MCM5 antibody

Product Information

Catalog No.: FNab05060

Size: 100µg
Form: liquid

Purification: Immunogen affinity purified

Purity: ≥95% as determined by SDS-PAGE

Host: Rabbit

Clonality: polyclonal

Clone ID: None IsoType: IgG

Storage: PBS with 0.02% sodium azide and 50% glycerol pH 7.3, -20°C for 12

months (Avoid repeated freeze / thaw cycles.)

Background

Acts as component of the MCM2-7 complex(MCM complex) which is the putative replicative helicase essential for 'once per cell cycle' DNA replication initiation and elongation in eukaryotic cells. The active ATPase sites in the MCM2-7 ring are formed through the interaction surfaces of two neighboring subunits such that a critical structure of a conserved arginine finger motif is provided in trans relative to the ATP-binding site of the Walker A box of the adjacent subunit. The six ATPase active sites, however, are likely to contribute differentially to the complex helicase activity(By similarity). Interacts with MCMBP.

Immunogen information

Immunogen: minichromosome maintenance complex component 5

Synonyms: CDC46
Observed MW: 82 kDa
UniprotID: P33992

Application

Reactivity: Human, Mouse, Rat

1

Wuhan Fine Biotech Co., Ltd.

B9 Bld, High-Tech Medical Devices Park, No. 818 GaoxinAve.East Lake High-Tech Development Zone.Wuhan, Hubei, China(430206)

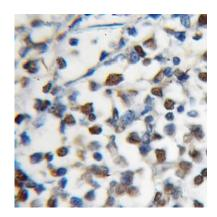
Tel:(0086)027-87384275 Fax: (0086)027-87800889 <u>www.fn-test.com</u>



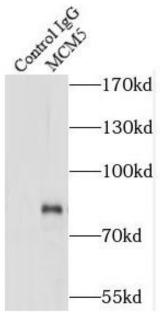
Tested Application: ELISA, WB, IHC, IP

Recommended dilution: WB: 1:500-1:2000; IP: 1:200-1:1000; IHC: 1:20-1:200

Image:




Immunohistochemistry of paraffin-embedded human lymphoma using FNab05060(MCM5 antibody) at dilution of 1:100



IP Result of anti-MCM5 (IP:FNab05060, 4ug; Detection:FNab05060 1:500) with Jurkat cells lysate 2400ug.





Jurkat cells were subjected to SDS PAGE followed by western blot with FNab05060(MCM5 antibody) at dilution of 1:500

B9 Bld, High-Tech Medical Devices Park, No. 818 GaoxinAve. East Lake High-Tech Development Zone. Wuhan, Hubei, China (430206)

Tel: (0086)027-87384275 Fax: (0086)027-87800889 www.fn-test.com