

anti- KRAP, SSFA2 antibody

Product Information

Catalog No.: FNab04640

Size: 100μg Form: liquid

Purification: Immunogen affinity purified

Purity: ≥95% as determined by SDS-PAGE

Host: Rabbit

Clonality: polyclonal

Clone ID: None IsoType: IgG

Storage: PBS with 0.02% sodium azide and 50% glycerol pH 7.3, -20°C for 12

months (Avoid repeated freeze / thaw cycles.)

Immunogen information

Immunogen: sperm specific antigen 2

Synonyms: None

Observed MW: 180 kDa Uniprot ID: P28290

Application

Reactivity: Human, Rat

Tested Application: ELISA, WB, IHC, IP

Recommended dilution: WB: 1:500-1:1000; IHC: 1:20-1:200; IP: 1:500-1:1000

Image:

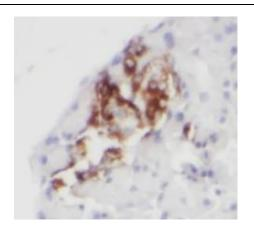
1

Wuhan Fine Biotech Co., Ltd.

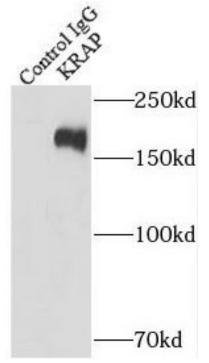
B9 Bld, High-Tech Medical Devices Park, No. 818 Gaoxin Ave. East Lake High-Tech Development Zone. Wuhan, Hubei, China (430206)

Tel:(0086)027-87384275 Fax: (0086)027-87800889 <u>www.fn-test.com</u>






Immunohistochemistry of paraffin-embedded human pancreas tissue slide using FNab04640(KRAP, SSFA2 Antibody) at dilution of 1:200



IP Result of anti-KRAP, SSFA2 (IP:FNab04640, 4ug; Detection:FNab04640 1:500) with mouse testis tissue lysate 4000ug.





rat testis tissue were subjected to SDS PAGE followed by western blot with FNab04640(KRAP, SSFA2 antibody) at dilution of 1:600

B9 Bld, High-Tech Medical Devices Park, No. 818 Gaoxin Ave. East Lake High-Tech Development Zone. Wuhan, Hubei, China (430206)

Tel:(0086)027-87384275 Fax: (0086)027-87800889 <u>www.fn-test.com</u>