

# anti- HSDL2 antibody

## **Product Information**

Catalog No.:	FNab04034
Size:	100µg
Form:	liquid
Purification:	Immunogen affinity purified
Purity:	$\geq$ 95% as determined by SDS-PAGE
Host:	Rabbit
Clonality:	polyclonal
Clone ID:	None
IsoType:	IgG
Storage:	PBS with 0.02% sodium azide and 50% glycerol pH 7.3, -20°C for 12 months (Avoid repeated freeze / thaw cycles.)

#### Background

Has apparently no steroid dehydrogenase activity.

## **Immunogen information**

Immunogen:	hydroxysteroid dehydrogenase like 2
Synonyms:	C9orf99, HSDL2, SDR13C1
Observed MW:	45 kDa
Uniprot ID :	Q6YN16

## Application

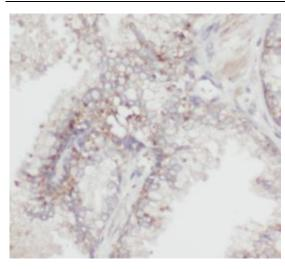
Reactivity:	Human, Mouse, Rat
Tested Application:	ELISA, WB, IHC, IF
Recommended dilution	:WB: 1:1000-1:4000; IHC: 1:20-1:200; IF: 1:20-1:200
Image:	

#### Wuhan Fine Biotech Co., Ltd.

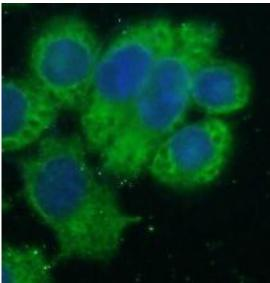
B9 Bld, High-Tech Medical Devices Park, No. 818 Gaoxin Ave.East Lake High-Tech Development Zone.Wuhan, Hubei, China(430206)

www.fn-test.com





Immunohistochemistry of paraffin-embedded human prostate cancer using FNab04034(HSDL2 antibody) at dilution of 1:100



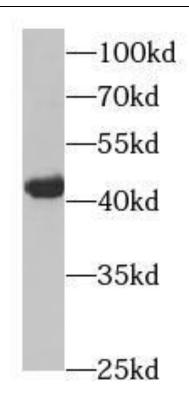
Immunofluorescent analysis of HeLa cells using FNab04034 (HSDL2 antibody) at dilution of 1:50 and Alexa Fluor 488-conjugated Goat Anti-Rabbit IgG(H+L)

#### Wuhan Fine Biotech Co., Ltd.

B9 Bld, High-Tech Medical Devices Park, No. 818 Gaoxin Ave.East Lake High-Tech Development Zone.Wuhan, Hubei, China(430206)

Tel :( 0086)027-87384275 Fax: (0086)027-87800889





HEK-293 cells were subjected to SDS PAGE followed by western blot with FNab04034(HSDL2 antibody) at dilution of 1:500

Wuhan Fine Biotech Co., Ltd.

B9 Bld, High-Tech Medical Devices Park, No. 818 Gaoxin Ave.East Lake High-Tech Development Zone.Wuhan, Hubei, China(430206)

www.fn-test.com

3