

anti- HPRT1 antibody

Product Information

Catalog No.: FNab03997

Size: 100μg Form: liquid

Purification: Immunogen affinity purified

Purity: ≥95% as determined by SDS-PAGE

Host: Rabbit

Clonality: polyclonal

Clone ID: None IsoType: IgG

Storage: PBS with 0.02% sodium azide and 50% glycerol pH 7.3, -20°C for 12

months (Avoid repeated freeze / thaw cycles.)

Background

Converts guanine to guanosine monophosphate, and hypoxanthine to inosine monophosphate. Transfers the 5-phosphoribosyl group from 5-phosphoribosylpyrophosphate onto the purine. Plays a central role in the generation of purine nucleotides through the purine salvage pathway.

Immunogen information

Immunogen: hypoxanthine phosphoribosyltransferase 1

Synonyms: HGPRT, HGPRTase, HPRT, HPRT1

Observed MW: 24-28 kDa UniprotID: P00492

Application

Reactivity: Human, Mouse, Rat

Tested Application: ELISA, IHC, IF, FC, IP, WB

Recommended dilution: WB: 1:1000-1:10000; IP:1:500-1:5000; IHC: 1:20-1:200; IF: 1:10-1:100

Wuhan Fine Biotech Co., Ltd.

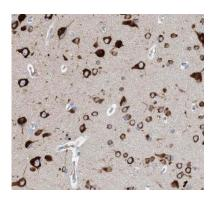
B9 Bld, High-Tech Medical Devices Park, No. 818 GaoxinAve.East Lake High-Tech Development Zone.Wuhan, Hubei, China(430206)

Tel:(0086)027-87384275 Fax: (0086)027-87800889 www.fn-test.com

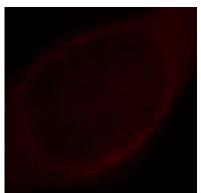
1



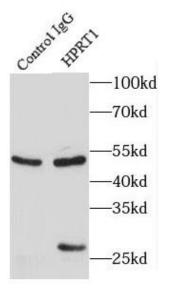
Image:



Immunohistochemistry of paraffin-embedded human brain using FNab03997(HPRT1 antibody) at dilution of 1:100



Immunofluorescent analysis of Hela cells, using HPRT1 antibody FNab03997 at 1:25 dilution and Rhodamine-labeled goat anti-rabbit IgG (red).




IP Result of anti-HPRT1 (IP:FNab03997, 4ug; Detection:FNab03997 1:1000) with mouse liver tissue lysate 4000ug.

Wuhan Fine Biotech Co., Ltd.

B9 Bld, High-Tech Medical Devices Park, No. 818 GaoxinAve. East Lake High-Tech Development Zone. Wuhan, Hubei, China (430206)

Tel:(0086)027-87384275 Fax: (0086)027-87800889 www.fn-test.com





HepG2 cells were subjected to SDS PAGE followed by western blot with FNab03997(HPRT1 antibody) at dilution of 1:2000