

anti- GABARAPL1-Specific antibody

Product Information

Catalog No.: FNab03276

Size: 100µg Form: liquid

Purification: Immunogen affinity purified

Purity: ≥95% as determined by SDS-PAGE

Host: Rabbit

Clonality: polyclonal

Clone ID: None IsoType: IgG

Storage: PBS with 0.02% sodium azide and 50% glycerol pH 7.3, -20°C for 12

months (Avoid repeated freeze / thaw cycles.)

Background

None

Immunogen information

Immunogen: GABA(A) receptor-associated protein like 1

Synonyms: None
Observed MW: 16 kDa
UniprotID: Q9H0R8

Application

Reactivity: Human, Mouse, Rat

Tested Application: ELISA, WB, IHC, IP, IF

Recommended dilution: WB: 1:500-1:2000; IP: 1:500-1:1000; IHC: 1:20-1:200; IF: 1:20-1:200

Image:

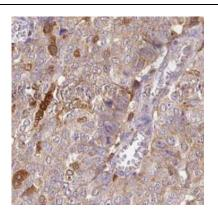
1

Wuhan Fine Biotech Co., Ltd.

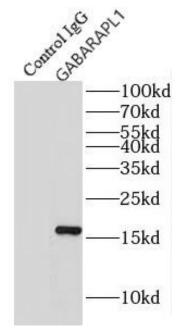
B9 Bld, High-Tech Medical Devices Park, No. 818 GaoxinAve.East Lake High-Tech Development Zone.Wuhan, Hubei, China(430206)

Tel:(0086)027-87384275 Fax: (0086)027-87800889 <u>www.fn-test.com</u>



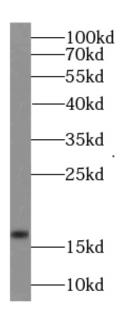


Immunohistochemistry of paraffin-embedded human ovary tumor using FNab03276(ATG8L antibody) at dilution of 1:50



IP Result of anti-GABARAPL1-Specific (IP:FNab03276, 3ug; Detection:FNab03276 1:500) with mouse liver tissue lysate 5000ug.





rat brain tissue were subjected to SDS PAGE followed by western blot with FNab03276(ATG8L antibody) at dilution of 1:1000

B9 Bld, High-Tech Medical Devices Park, No. 818 GaoxinAve. East Lake High-Tech Development Zone. Wuhan, Hubei, China (430206)

Tel: (0086)027-87384275 Fax: (0086)027-87800889 www.fn-test.com