

anti- EIF4A2 antibody

Product Information

Catalog No.: FNab02717

Size: 100µg Form: liquid

Purification: Immunogen affinity purified

Purity: ≥95% as determined by SDS-PAGE

Host: Rabbit

Clonality: polyclonal

Clone ID: None IsoType: IgG

Storage: PBS with 0.02% sodium azide and 50% glycerol pH 7.3, -20°C for 12

months (Avoid repeated freeze / thaw cycles.)

Background

ATP-dependent RNA helicase which is a subunit of the eIF4F complex involved in cap recognition and is required for mRNA binding to ribosome. In the current model of translation initiation, eIF4A unwinds RNA secondary structures in the 5'-UTR of mRNAs which is necessary to allow efficient binding of the small ribosomal subunit, and subsequent scanning for the initiator codon.

Immunogen information

Immunogen: eukaryotic translation initiation factor 4A, isoform 2

Synonyms: BM 010, DDX2B, eIF 4A II, EIF4A, eIF4A II, EIF4A2, EIF4F

Observed MW: 47kd

Uniprot ID: Q14240

Application

Reactivity: Human, Mouse, Rat

Tested Application: ELISA, WB, IF, IHC, IP

Recommended dilution; WB: 1:200-1:1000; IP: 1:500-1:1000; IHC: 1:20-1:200

Wuhan Fine Biotech Co., Ltd.

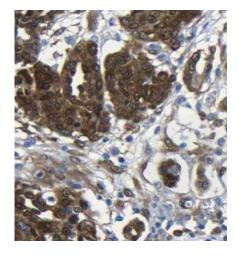
B9 Bld, High-Tech Medical Devices Park, No. 818 Gaoxin Ave. East Lake High-Tech Development Zone. Wuhan, Hubei, China (430206)

Tel:(0086)027-87384275 Fax: (0086)027-87800889 <u>www.fn-test.com</u>

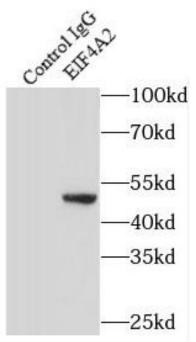
1



Image:



Immunohistochemistry of paraffin-embedded human ovary tumor using FNab02717(EIF4A2 antibody) at dilution of 1:100



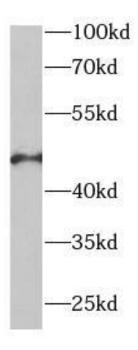
IP Result of anti-EIF4A2 (IP:FNab02717, 4ug; Detection:FNab02717 1:500) with Jurkat cells lysate 4000ug.

Wuhan Fine Biotech Co., Ltd.

B9 Bld, High-Tech Medical Devices Park, No. 818 Gaoxin Ave. East Lake High-Tech Development Zone. Wuhan, Hubei, China (430206)

Tel :(0086)027-87384275 Fax: (0086)027-87800889 <u>www.fn-test.com</u>





Jurkat cells were subjected to SDS PAGE followed by western blot with FNab02717(EIF4A2 antibody) at dilution of 1:400