

# anti- CWC15 antibody

#### **Product Information**

Catalog No.: FNab02085

Size: 100μg Form: liquid

Purification: Immunogen affinity purified

Purity: ≥95% as determined by SDS-PAGE

Host: Rabbit

Clonality: polyclonal

Clone ID: None IsoType: IgG

Storage: PBS with 0.02% sodium azide and 50% glycerol pH 7.3, -20°C for 12

months (Avoid repeated freeze / thaw cycles.)

# **Background**

Component of the PRP19-CDC5L complex that forms an integral part of the spliceosome and is required for activating pre-mRNA splicing.

## **Immunogen information**

Immunogen: CWC15 spliceosome-associated protein homolog(S. cerevisiae)

Synonyms: C11orf5
Observed MW: 27-35 kDa
UniprotID: Q9P013

# **Application**

Reactivity: Human, Mouse

Tested Application: ELISA, WB, IHC, IP

Recommended dilution: WB: 1:500-1:2000; IP: 1:200-1:1000; IHC: 1:20-1:200

Image:

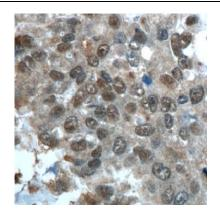
#### 1

### Wuhan Fine Biotech Co., Ltd.

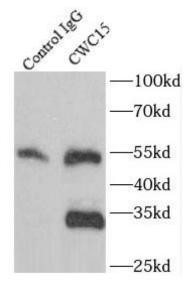
B9 Bld, High-Tech Medical Devices Park, No. 818 GaoxinAve.East Lake High-Tech Development Zone.Wuhan, Hubei, China(430206)

Tel:(0086)027-87384275 Fax: (0086)027-87800889 www.fn-test.com



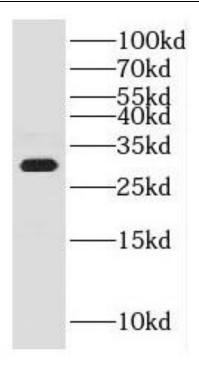


Immunohistochemistry of paraffin-embedded human stomach tissue slide using FNab02085(CWC15 Antibody) at dilution of 1:50



IP Result of anti-CWC15 (IP:FNab02085, 3ug; Detection:FNab02085 1:600) with HeLa cells lysate 2800ug.





mouse liver tissue were subjected to SDS PAGE followed by western blot with FNab02085(CWC15 Antibody) at dilution of 1:600

B9 Bld, High-Tech Medical Devices Park, No. 818 GaoxinAve. East Lake High-Tech Development Zone. Wuhan, Hubei, China (430206)

Tel: (0086)027-87384275 Fax: (0086)027-87800889 www.fn-test.com