

# anti- Beclin 1 antibody

## **Product Information**

| Catalog No.:  | FNab00860   |
|---------------|---|
| Size:         | 100µg   |
| Form:         | liquid  |
| Purification: | Immunogen affinity purified   |
| Purity:       | $\geq$ 95% as determined by SDS-PAGE  |
| Host:         | Rabbit  |
| Clonality:    | polyclonal  |
| Clone ID:     | None  |
| IsoType:      | IgG   |
| Storage:      | PBS with 0.02% sodium azide and 50% glycerol pH 7.3, -20°C for 12 months (Avoid repeated freeze / thaw cycles.) |

### Background

Beclin-1(BECN1), also known as ATG6 or VPS30, has a central role in autophagy, a process of programmed cell survival, which is increased during periods of cell stress and extinguished during the cell cycle. Beclin-1, may play a role in antiviral host defense. It protects against infection by a neurovirulent strain of Sindbis virus. Beclin-1 participates in the regulation of autophagy and has an important role in development, tumorigenesis, and neurodegeneration. A progressively reduced Beclin-1 expression is reported to correlate with the primary tumor growth of squamous cell carcinoma and adenocarcinoma of the lung. Caspase-mediated cleavage of Beclin 1 promotes crosstalk between apoptosis and autophagy.

#### **Immunogen information**

| Immunogen:   | beclin 1, autophagy related  |
|--------------|--|
| Synonyms:    | ATG6, Beclin 1, beclin 1, autophagy related, beclin1, BECN1, GT197, Protein GT197, VPS30 |
| Observed MW: | 60 kDa   |
| Uniprot ID : | Q14457   |

# Application

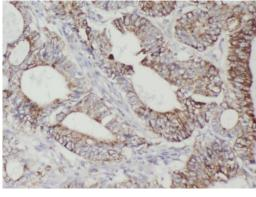
#### Wuhan Fine Biotech Co., Ltd.

B9 Bld, High-Tech Medical Devices Park, No. 818 Gaoxin Ave.East Lake High-Tech Development Zone.Wuhan, Hubei, China(430206)

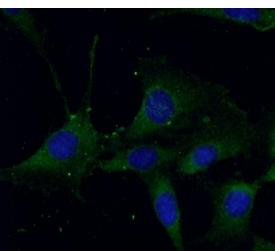
www.fn-test.com



Reactivity:Human, Mouse, RatTested Application:ELISA, IHC, WB,IFRecommended dilution:WB: 1:500-1:5000; IHC: 1:20-1:200; IF: 1:20-1:200Image:



Immunohistochemistry of paraffin-embedded human colon cancer using FNab00860(Beclin 1 antibody) at dilution of 1:50



Immunofluorescent analysis of NIH/3T3 cells using Beclin 1 Antibody at dilution of 1:50 and Alexa Fluor 488-congugated AffiniPure Goat Anti-Rabbit IgG(H+L)

#### Wuhan Fine Biotech Co., Ltd.


B9 Bld, High-Tech Medical Devices Park, No. 818 Gaoxin Ave.East Lake High-Tech Development Zone.Wuhan, Hubei, China(430206)

Tel :( 0086)027-87384275 Fax: (00

Fax: (0086)027-87800889

2





MDA-MB-453s cells were subjected to SDS PAGE followed by western blot with FNab00860(Beclin 1 Antibody) at dilution of 1:1000

Wuhan Fine Biotech Co., Ltd.

B9 Bld, High-Tech Medical Devices Park, No. 818 Gaoxin Ave.East Lake High-Tech Development Zone.Wuhan, Hubei, China(430206)

www.fn-test.com